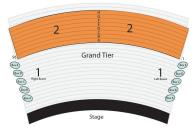
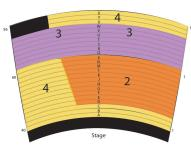


2016/17 SEASON

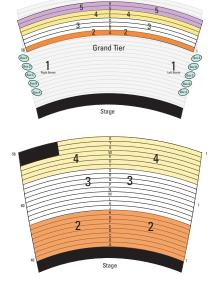
CLASSICS/COFFEE SERIES





Whitney Hall

POPS SERIES



Pops Whitney Hall

CONCERT SERIES	PRICE LEVEL 1	PRICE LEVEL 2	PRICE LEVEL 3	PRICE LEVEL 4	PRICE LEVEL 5
Classics All - Whitney	\$625	\$435	\$315	\$220	
Classics Mini - Whitney	\$335	\$235	\$175	\$120	
Coffee Concert - Whitney	\$285	\$187	\$152	\$103	
Pops - Whitney	\$377	\$353	\$263	\$191	\$134
Family Series	All Seats \$75 for one adult plus one child; \$39.50 for additional child season tickets				

TICKET BUYER INFORMATION

Name				
Address				
City, State, Zip				
Phone				
E-mail				
• Register me for Or	chestra e-mail u	pdates		
• Check enclosed pa	yable to the Lou	iisville Orchestra		
→ MasterCard	Visa	Discover	American Express	
Card#				
Exp. Date		CVV Security Co	ode	

Name of Series	Price Level	Grand Tier or Main Floor	Price	# of Seats	Total	
					\$	
					\$	
					\$	
					\$	
					\$	
I wish to make a gift in support of the Louisville Orchestra						
Grand Total						